# Variability in reproductive synchrony of *Echinacea angustifolia* among years in a fragmented landscape

Will Reed¹ and Stuart Wagenius²
¹University of Minnesota, ²Chicago Botanic Garden

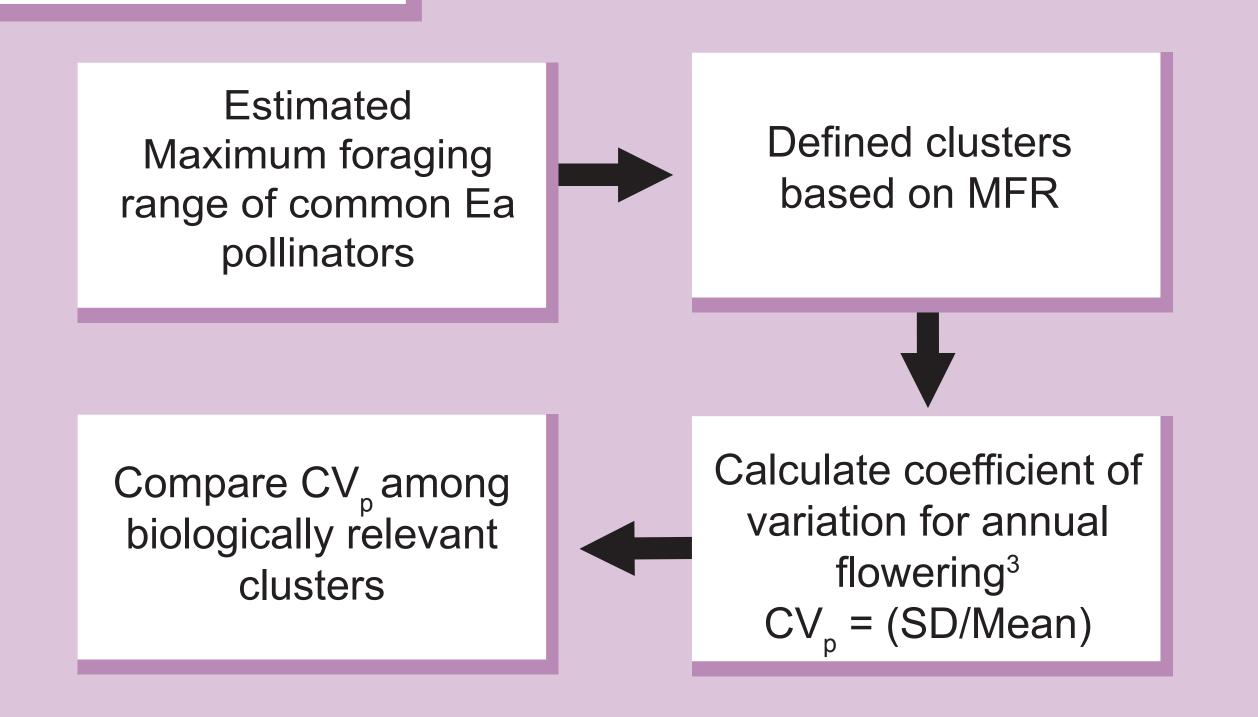


## Background

How does fragmentation affect among-year flowering synchrony?

- Among-year synchrony may influence the reproductive success of individuals<sup>1</sup>
- Fragmentation and reproductive synchrony could affect gene flow of metapopulations
- Pollinator range is one method to define 'clusters' of individuals within a metapopulation<sup>2</sup>
- Some years may be better for reproduction within clusters and between clusters

### Methods



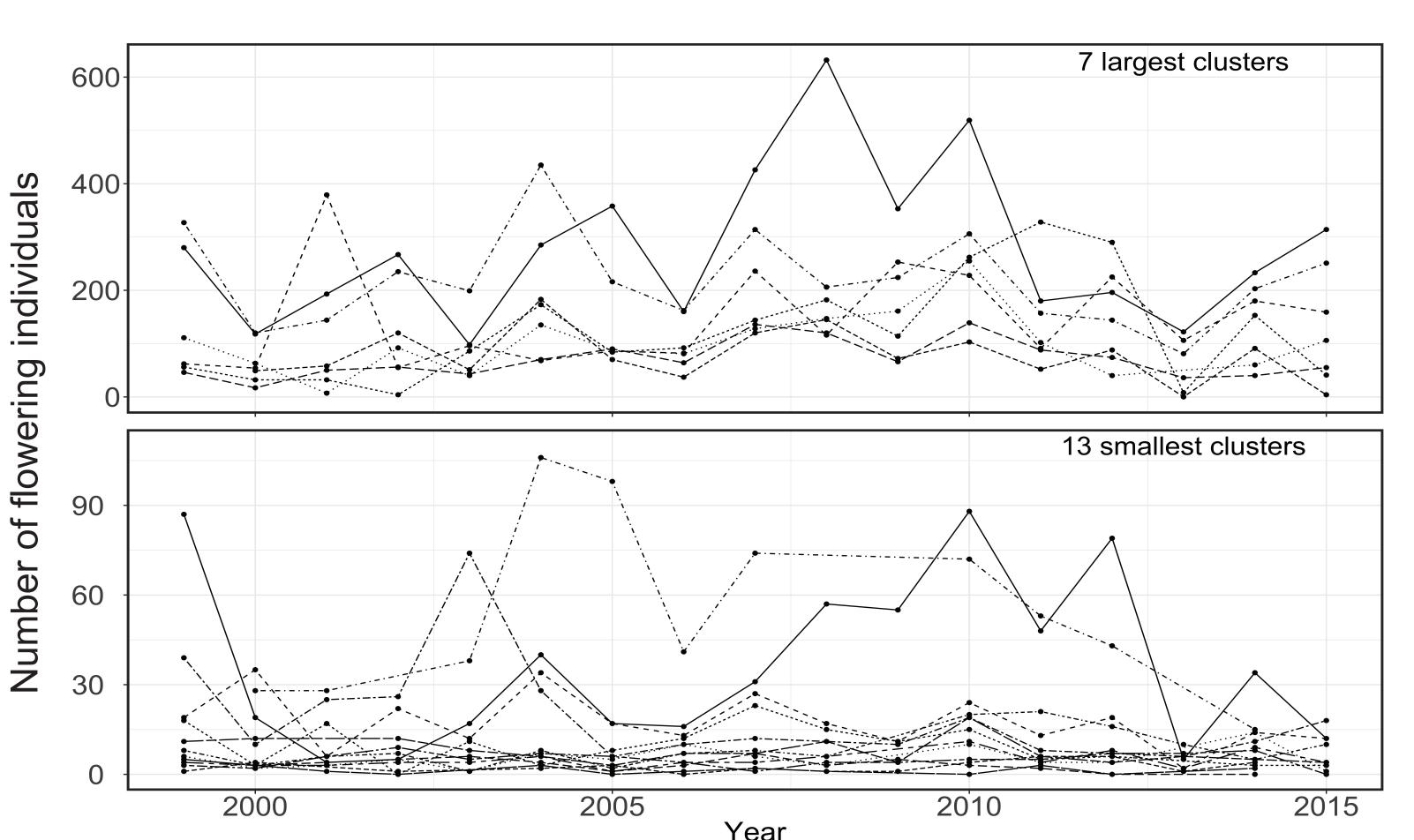
## Study Species

Echinacea angustifolia

- Long-lived
- Self-incompatible
- Persists in heavily faragmented habitat



#### Results



**Figure 1:** Variation in number of flowering plants at clusters from 1999 to 2015. The top graph shows flowering for the 7 largest clusters and the bottom shows flowering for the 13 smallest

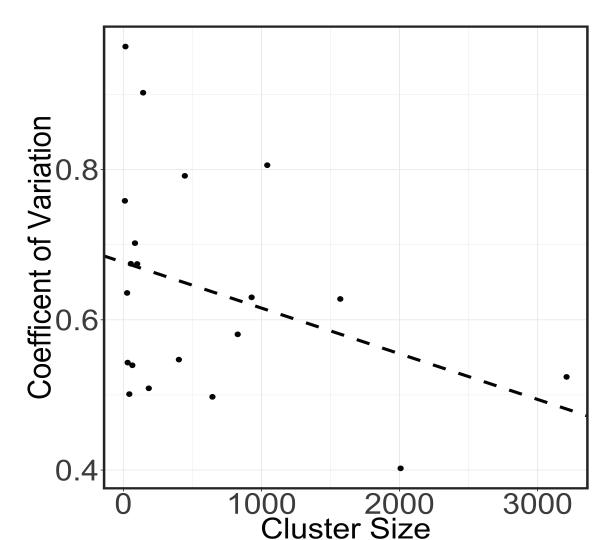


Figure 2: Coefficient of variation for clusters vs. the estimated number of individuals in each cluster. Cluster size is not a strong predictor of among-year synchrony (p = 0.132)

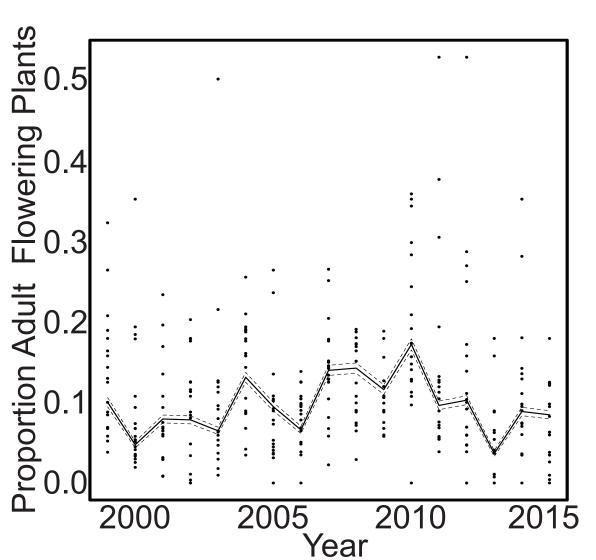


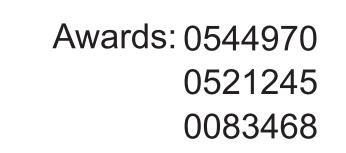
Figure 3: Proportion of flowering for each year and each cluster. predicted values with 95% confidence intervals for overall mean annual proportion of plant flowering based on glm (p < 0.001).

### Conclusions

- Biologically relevant 'clusters' defined by the foraging range of common *Echinacea* pollinators show a high degree of variation in among-year flowering
- \*While there is higher variation in among-year flowering in larger clusters, individuals may be more synchronous at large clusters due to a greater number of flowering individuals
- \*\*Some years are better for reproduction as a result of higher a higher number of flowering individuals in the metapopulation

#### Acknowledgments

We thank the Echinacea Project for long term demographic records used in this analysis. Funding provided by the NSF.









#### References

1. Waananen, A., G. Kiefer, J. L. Ison, and S. Wagenius. 2018. Mating opportunity increases with synchrony of flowering among years more than synchrony within years in a non-masting perennial. American Naturalist Accepted.

2. Greenleaf, S. S., N. M. Williams, R. Winfree, C. Kremen. 2005. Bee foraging distances and their relationship to body size. Oecologia 153:589-596

3. Herrera C.M. 1998 Population-Level Estimates of Interannual Variability in Seed Production: What Do They Actually Tell Us? Oikos 82(3):612-616.

